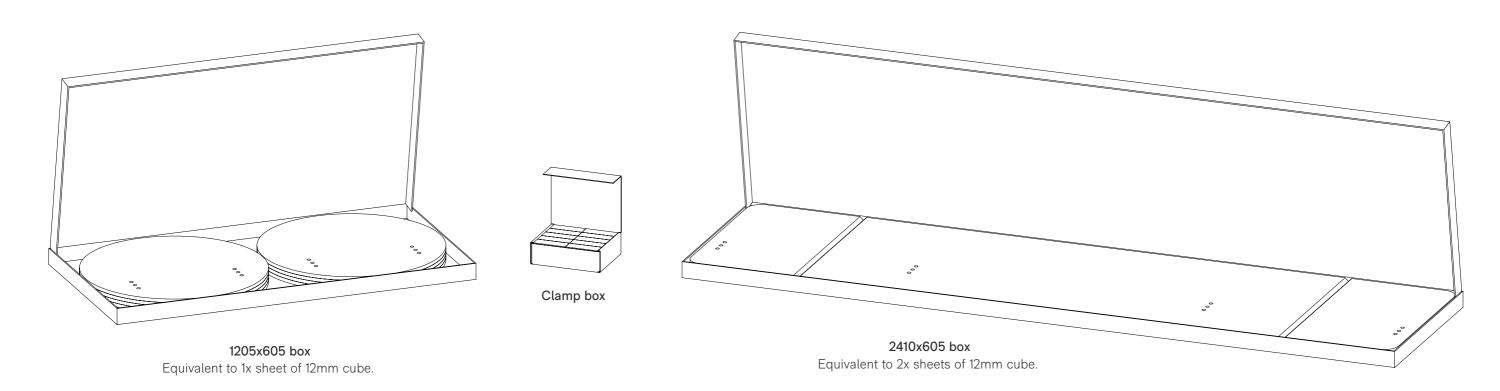


The standard range of screens has been optimised to get the best yield from a standard size sheet of 12mm Cube panel. For variations to this range or bespoke screen designs, please contact your account manager.



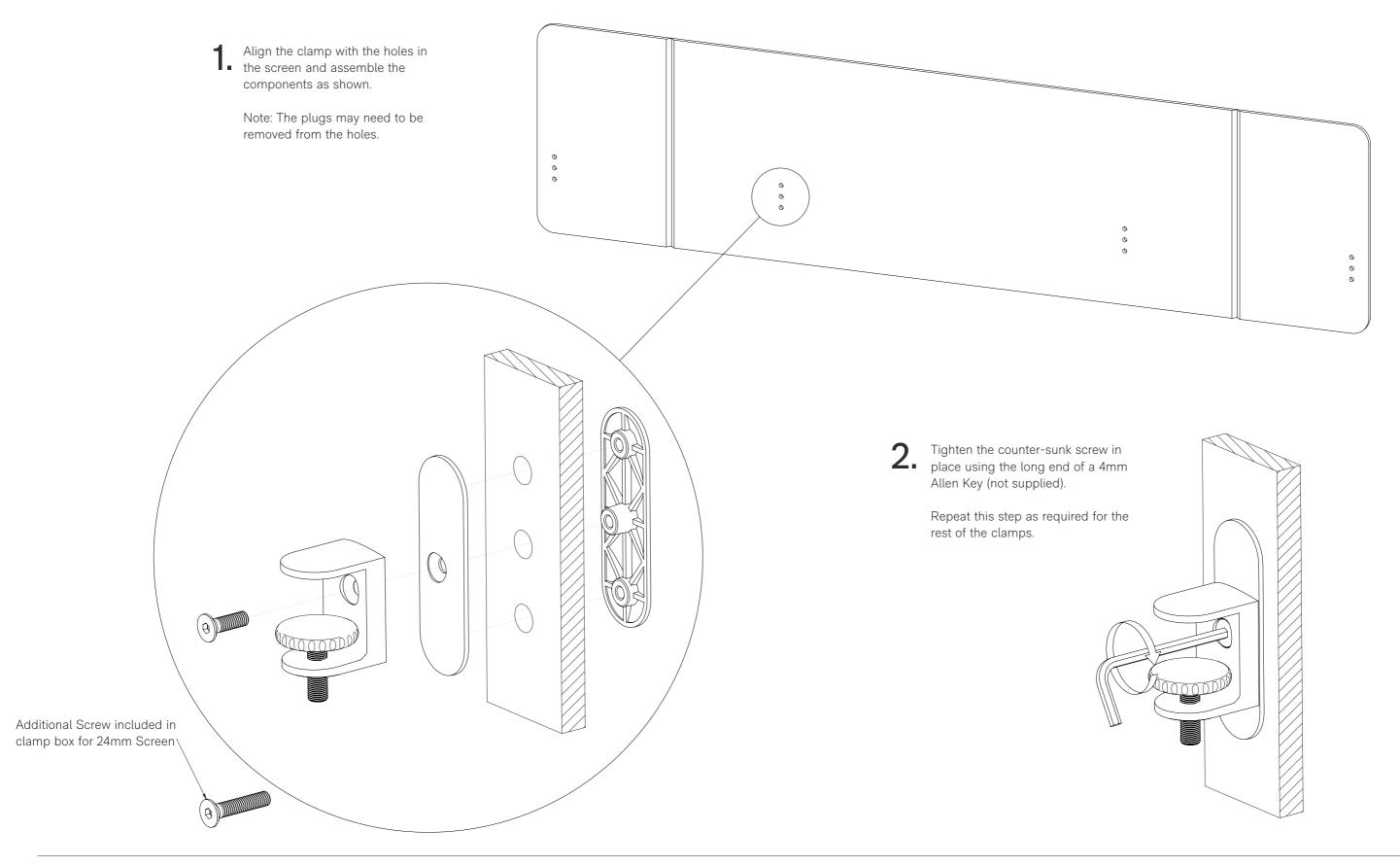


Style	Part Code*	Overall Length (mm) Flat	Overall Height (mm)	Height Above Desk (mm)	Screens Per Pack	Clamps Per Screen	Total Number of Clamps Per Pack	Вох
HAVEN	HAVEN-1600	2400	600	400	4	4	16	2410mm x 605mm x 50mm
	HAVEN-1800	2400	600	400	4	4	16	
NOOK	NOOK-1600	2400	600	400	4	4	16	
	NOOK-1800	2400	600	400	4	4	16	
HEDGE	HEDGE-1600	1550	600	400	4	4	16	
	HEDGE-1800	1750	600	400	4	4	16	
SLATE	SLATE-800	750	600	400	12	2	24	
SLATE	SLATE-600	600	600	400	8	2	16	1205mm x 605mm x 50mm
DEN	DEN-1600	1190	600	400	4	3	12	
	DEN-1800	1190	600	400	4	3	12	
CREST	CREST-1600	1190	600	400	4	3	12	
SOL	SOL-600	600	600	400	8	2	16	
POLKA	POLKA-800_400	772/380	576	388	4x 800/4x 400	2	16	
	POLKA-600_600	576/576	576	388	8x 600	2	16	
	POLKA-1200	1172	576	388	4x 1200	2	8	

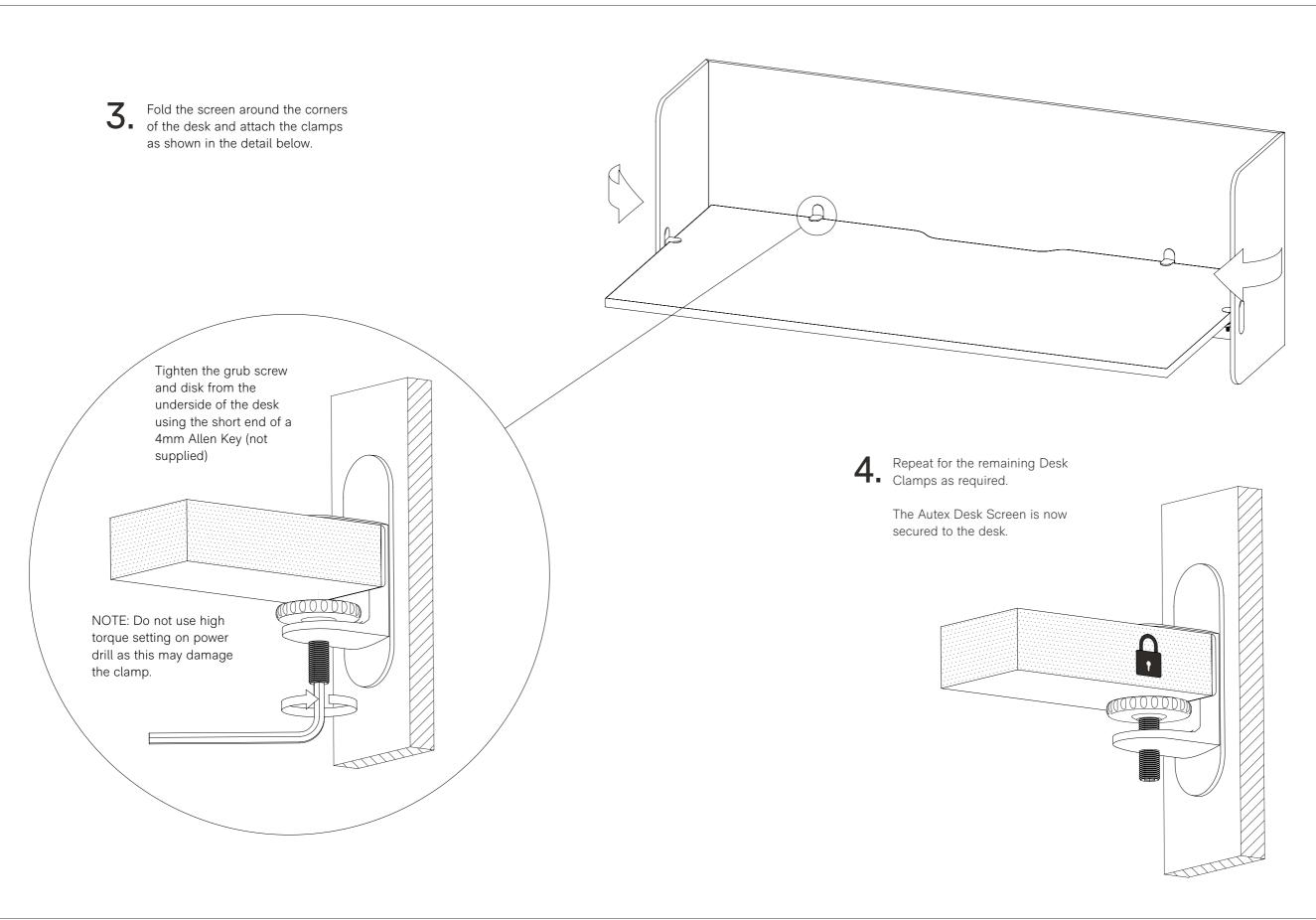
^{*} Part code number refers to the length of edge in mm that the screen has been designed to fit (with exception of SLATE-600, SOL-600, and POLKA which refer to approx. overall size).

Page 2 of 5





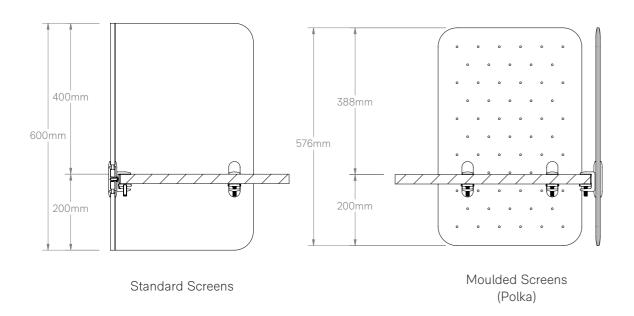


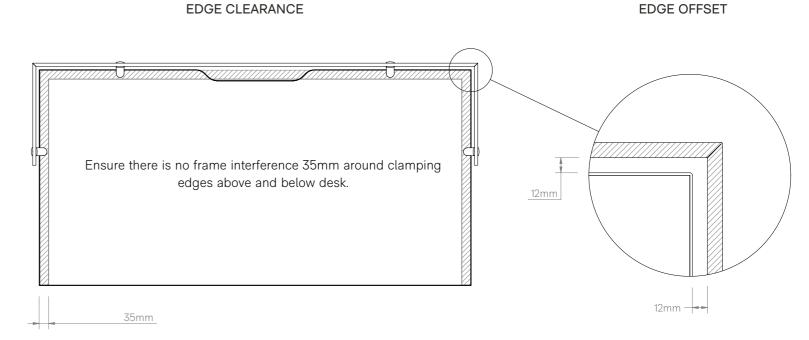


Page 4 of 5



STANDARD HEIGHTS

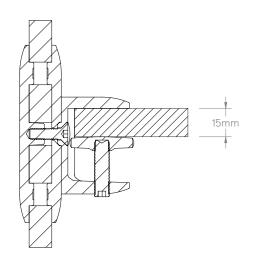




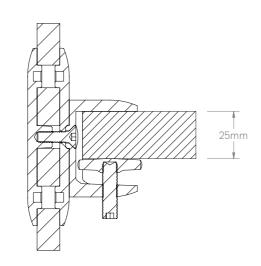
12mm clearance between desk and screen to allow for cable management and cleaning.

(12mm = to thickness of screen)

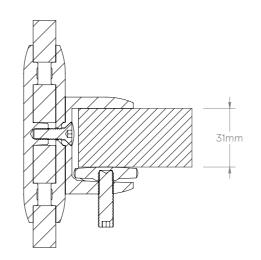
MINIMUM DESK THICKNESS



NOMINAL DESK THICKNESS



MAXIMUM DESK
THICKNESS
(STANDARD POSITION)



MAXIMUM DESK THICKNESS (ALTERNATE POSITION)

