


Hebel's new facade system combines the very best in performance with design versatility.

Still retaining the fire-rating compliance, fast construction times and high quality that Hebel is known for, the Hebel PowerPattern™ range introduces a collection of patterns pre-routed onto the Hebel panels to bring your creative vision to life.

Modular in design, and intended to work with the other panels in the collection, each panel is custom made to order and can be combined with a range of paint, render and spray on coating systems to achieve a variety of looks including metallic, sandstone and polished concrete finishes.

Each PowerPattern Collection has been designed to reflect the latest in building trends and design aesthetics with a range of styles to suit every taste from classic & understated to modern industrial.





Clean vertical lines available in a range of spacings starting from 100mm.

The PowerPattern Lineal Collection is a modern take on the classic cladding look.

With deep vertical lines etched into the face of the panel, the choice of Flat V-grooved or V-grooved panels offer a beautiful, precise facade option for your next project.



Standard Panel Size


3000m x 600mm x 75mm

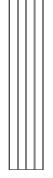
3050m x 600mm x 75mm

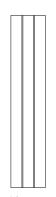
3100m x 600mm x 75mm


3300m x 600mm x 75mm

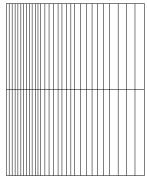
Also available in custom lengths.











194351	PPATTERN 3000x600x75 SQ1M10 LINEAL L1
194352	PPATTERN 3000x600x75 SQ1M10 LINEAL L2
194353	PPATTERN 3000x600x75 SQ1M10 LINEAL L3
194354	PPATTERN 3000x600x75 SQ1M10 LINEALL4
194371	PPATTERN 3050x600x75 SQ1M10 LINEAL L1
194372	PPATTERN 3050x600x75 SQ1M10 LINEAL L2
194373	PPATTERN 3050x600x75 SQ1M10 LINEAL L3
194374	PPATTERN 3050x600x75 SQ1M10 LINEAL L4
194391	PPATTERN 3100x600x75 SQ1M10 LINEAL L1
194392	PPATTERN 3100x600x75 SQ1M10 LINEAL L2
194393	PPATTERN 3100x600x75 SQ1M10 LINEAL L3
194394	PPATTERN 3100x600x75 SQ1M10 LINEAL L4
194411	PPATTERN 3300x600x75 SQ1M10 LINEAL L1
194412	PPATTERN 3300x600x75 SQ1M10 LINEAL L2
194413	PPATTERN 3300x600x75 SQ1M10 LINEAL L3
194414	PPATTERN 3300x600x75 SQ1M10 LINEAL L4



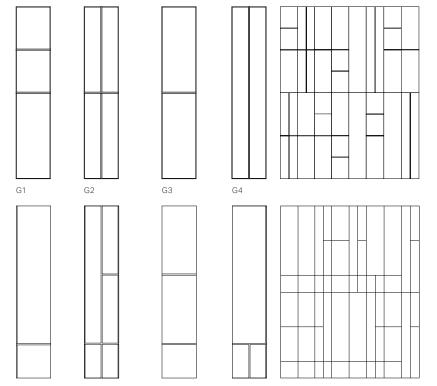


## Visually impactful and vibrant

## Combine shapes and blocks to create a visually stunning facade wall.

Bring your next project to life with the use of geometric patterns and shapes to create a visually impactful and vibrant wall that stands out from the rest.

Combined with striking colours it can be a creative modern facade, or employ softer colour palettes and textures for a timeless elegance and style.



Standard Panel Size 3000m x 600mm x 75mm 3050m x 600mm x 75mm 3100m x 600mm x 75mm 3300m x 600mm x 75mm Also available in custom lengths.

194359	PPATTERN 3000x600x75 SQ1M10 GEOMETRIC G1
194360	PPATTERN 3000x600x75 SQ1M10 GEOMETRIC G2
194361	PPATTERN 3000x600x75 SQ1M10 GEOMETRIC G3
194362	PPATTERN 3000x600x75 SQ1M10 GEOMETRIC G4
194363	PPATTERN 3000x600x75 SQ1M10 GEOMETRIC G5
194364	PPATTERN 3000x600x75 SQ1M10 GEOMETRIC G6
194365	PPATTERN 3000x600x75 SQ1M10 GEOMETRIC G7
194366	PPATTERN 3000x600x75 SQ1M10 GEOMETRIC G8
194379	PPATTERN 3050x600x75 SQ1M10 GEOMETRIC G1
194380	PPATTERN 3050x600x75 SQ1M10 GEOMETRIC G2
194381	PPATTERN 3050x600x75 SQ1M10 GEOMETRIC G3
194382	PPATTERN 3050x600x75 SQ1M10 GEOMETRIC G4
194383	PPATTERN 3050x600x75 SQ1M10 GEOMETRIC G5
194384	PPATTERN 3050x600x75 SQ1M10 GEOMETRIC G6
194385	PPATTERN 3050x600x75 SQ1M10 GEOMETRIC G7
194386	PPATTERN 3050x600x75 SQ1M10 GEOMETRIC G8

194399	PPATTERN 3100x600x75 SQ1M10 GEOMETRIC G1
194400	PPATTERN 3100x600x75 SQ1M10 GEOMETRIC G2
194401	PPATTERN 3100x600x75 SQ1M10 GEOMETRIC G3
194402	PPATTERN 3100x600x75 SQ1M10 GEOMETRIC G4
194403	PPATTERN 3100x600x75 SQ1M10 GEOMETRIC G5
194404	PPATTERN 3100x600x75 SQ1M10 GEOMETRIC G6
194405	PPATTERN 3100x600x75 SQ1M10 GEOMETRIC G7
194406	PPATTERN 3100x600x75 SQ1M10 GEOMETRIC G8
194419	PPATTERN 3300x600x75 SQ1M10 GEOMETRIC G1
194420	PPATTERN 3300x600x75 SQ1M10 GEOMETRIC G2
194421	PPATTERN 3300x600x75 SQ1M10 GEOMETRIC G3
194422	PPATTERN 3300x600x75 SQ1M10 GEOMETRIC G4
194423	PPATTERN 3300x600x75 SQ1M10 GEOMETRIC G5
194424	PPATTERN 3300x600x75 SQ1M10 GEOMETRIC G6
134424	PPATTERIN 3300X0000X73 3Q INTO GEOMETRIC GO
194425	PPATTERN 3300x600x75 SQ1M10 GEOMETRIC GO





# Adopt the use of triangular routed patterns for a striking building frontage.

The PowerPattern Prism Collection makes use of deeply etched angular lines and triangular shapes to create a modern, sophisticated facade with an edge.

Combined with a polished concrete finish it achieves quite a modern industrial look, or use a sandstone finish with this collection to create a facade that is classic in its style.

Standard Panel Size

3000m x 600mm x 75mm

3050m x 600mm x 75mm

3100m x 600mm x 75mm

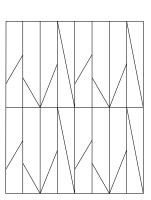
3300m x 600mm x 75mm

Also available in custom lengths.










194355	PPATTERN 3000x600x75 SQ1M10 PRISM P1
194356	PPATTERN 3000x600x75 SQ1M10 PRISM P2
194357	PPATTERN 3000x600x75 SQ1M10 PRISM P3
194358	PPATTERN 3000x600x75 SQ1M10 PRISM P4
194375	PPATTERN 3050x600x75 SQ1M10 PRISM P1
194376	PPATTERN 3050x600x75 SQ1M10 PRISM P2
194377	PPATTERN 3050x600x75 SQ1M10 PRISM P3
194378	PPATTERN 3050x600x75 SQ1M10 PRISM P4
194395	PPATTERN 3100x600x75 SQ1M10 PRISM P1
194396	PPATTERN 3100x600x75 SQ1M10 PRISM P2
194397	PPATTERN 3100x600x75 SQ1M10 PRISM P3
194398	PPATTERN 3100x600x75 SQ1M10 PRISM P4
194415	PPATTERN 3300x600x75 SQ1M10 PRISM P1
194416	PPATTERN 3300x600x75 SQ1M10 PRISM P2
194417	PPATTERN 3300x600x75 SQ1M10 PRISM P3
194418	PPATTERN 3300x600x75 SQ1M10 PRISM P4



## Emulate the natural environment

These panels combined, use deeply etched waves and undulations to create a softer, appealing look.

The PowerPattern Organic Collection uses a combination of routed waves to emulate the natural environment, and the undulations in the landscape.


Softer lines and patterns, this collection can be finished with a range of different natural textures to showcase a more organic style, or deliberately combined with more industrial finishes for a striking juxtaposed look.

Standard Panel Size 3000m x 600mm x 75mm 3050m x 600mm x 75mm 3100m x 600mm x 75mm 3300m x 600mm x 75mm Also available in custom lengths.









194367	PPATTERN 3000x600x75 SQ1M10 ORGANIC P1
194368	PPATTERN 3000x600x75 SQ1M10 ORGANIC P2
194387	PPATTERN 3050x600x75 SQ1M10 ORGANIC P1
194388	PPATTERN 3050x600x75 SQ1M10 ORGANIC P2
194407	PPATTERN 3100x600x75 SQ1M10 ORGANIC P1
194407 194408	PPATTERN 3100x600x75 SQ1M10 ORGANIC P1 PPATTERN 3100x600x75 SQ1M10 ORGANIC P2



### Coating systems

The Hebel PowerPattern Collections are designed to be paired with a range of compatible coating systems that can be painted, sprayed-on, rolled on or applied using render to achieve a range of different colours, textures and finishes.

These include, but are not limited to, metallic, polished concrete, sandstone and smooth painted surfaces as can be seen in these examples.

For more information on Hebel's recommended coating systems, please visit the Rockcote or Dulux web site.

#### 1. Concrete

Polymer render and Cerano™ acrylic emulsion

#### 2. Metallic

Polymer render and acrylic membrane coat

#### 3. Stone

Spray on acrylic high build texture coat

#### 4. Painted

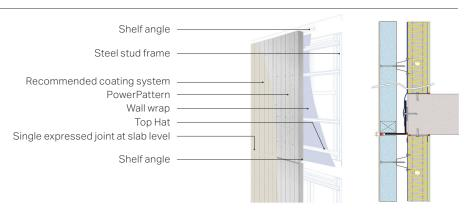
Decorative AAC textured primer and acrylic membrane coat

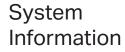
#### 5. Smooth

Smooth Set<sup>™</sup> patch & prep and acrylic membrane coat



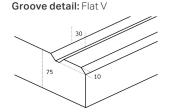
## PowerPattern Hidden Slab Facade System detail

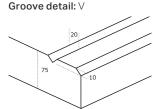




System application		FRL	Thermal	Min. wall width
Facade with hidden slab	External to internal	-/120/120 external fire source only	R3.02 - 3.47 winter R2.82 - 3.27 summer	230mm+ coatings
Facade with visible slab	External to internal	-/180/180 external fire source only* *16mm Fyrcheck required to be fixed internally.	R3.02 - 3.47 winter R2.82 - 3.27 summer	230mm+ coatings

### Groove details







## Visit visualiser.hebel.com.au

To assist in the process, Hebel has developed an online visualiser tool which allows you to model the different collections and selected finishes on a building and see your vision take shape.

Email yourself the panel design and specifications and work with a dedicated team to make your selections and produce shop drawings to assist with take offs, estimates and ease of installation.

### Contact us

If you'd like one of our friendly staff to get in touch to discuss your next project, please call us on:

Phone 1300 712 896
Email info@hebel.com.au
Website www.hebel.com.au

For coating system information visit:

**Rockcote** rockcote.com.au **Dulux** dulux.com.au



www.hebel.com.au

For more information about Hebel please call 1300 443 235 or visit www.hebel.com.au

Hebel® is a registered trademark of the Xella group. CSR Building Products Ltd is an exclusive licensee of Xella. CSR Hebel is a business of CSR Building Products Ltd. ABN 55 008 631 356. PowerPattern™ is a registered trademark of CSR Building Products Limited. HELIT186March19.

